# Asian Journal of Pharmaceutical Research and Development

(An International Peer-Reviewed Journal of Pharmaceutical Research and Development)

© 2013-18, publisher and licensee AJPRD, This is an Open Access article which permits unrestricted non-commercial use, provided the original work is properly cited







Available online at http://ajprd.com/index.php

**Research Article** 

# PHARMACOLOGY EFFECT OF CARDIOVASCULAR DRUGS ON THE LEVEL OF THYROID HORMONES AND VITAMIN-D.

# Painuly Neelam\*, Sharma Amit

Department of Pharmacy, Manav Bharti University, Solan, Himachal Pradesh India

#### **ABSTRACT:-**

Cardiovascular system is an important system of body. This consists the heart and blood vessels. Any kind of heart disease is dangerous. Thyroid hormone is one of the leading hormones which is involving in the cardiovascular mechanism. Any disturbance in the balance of hormone can cause serious problems which may be dangerous to cardiovascular system. So it balance should be maintained properly. Various treatment related to this are found but they may cause various alteration in the production of thyroid hormone. So in order to give proper treatment to patient all the aspects should be checked and observed properly considering the health of patient. Amlodipine, Propranolol, Captopril, Amiodarone are some of the medicines used in the treatment of these diseases. Knowledge of drug should be proper so that any risk of thyroid abnormalities can be minimized and diagnosed in proper time.

Key words: Arrhythmia, cardiovascular, vitamin D, Amlodipine, Propranolol, Captopril, Amiodarone

Article Info: Received 10 July, 2018;

Review Completed 14 Aug 2018;

Accepted 20 Aug 2018



# Cite this article as:

Painuly Neelam, Pharmacology Effect of Cardiovascular Drugs on the Level of Thyroid Hormones and Vitamin-D, Asian Journal of Pharmaceutical research and Development.2018; 6 (4): 30-34

DOI: http://dx.doi.org/10.22270/ajprd.v6.i4.382

\*Address for Correspondence

Neelam Painuly, Asst. Professor, Department of Pharmacy, Manay Bharti University, Solan, Himachal Pradesh India.

# INTRODUCTION

he cardiovascular system consists of heart and blood vessels. It is mainly a transport system. Blood is the medium through which these substance are transported<sup>1</sup>. Cardiovascular disease is the leading cause of illness and death worldwide, approximately 946,000 deaths were attributable to cardiovascular disease. Clinical trials have provided compelling evidence that coronary heart disease is largely preventable. Heart diseases are grouped into three major disorders: cardiac failure, ischemia (with angina) and cardiac arrhythmia<sup>2</sup>. When people are diagnosed with heart disease, they may be treated in several different ways. Smoking-will be the first changes they will have to make<sup>3</sup>. Whereas next will be the drug they are taking. Cardiovascular disease (CVDs) is a disease which affects the major part of heart and the blood vessels and they include: coronary heart disease, cerebrovascular disease, peripheral arterial disease, rheumatic heart disease, congenital heart disease, deep vein thrombosis and pulmonary embolism etc. By 2030, almost 25 million people will die from CVDs, mainly from heart disease and stroke. These are projected to remain the single leading cause of death, 51% of deaths due to strokes and 45% of deaths due to coronary heart disease<sup>4</sup>. About 1000 prescriptions were selected from randomly viewed 1200 prescriptions of National Heart Foundation & Dhaka Medical College Hospital outdoor. This Survey was carried out at the outdoor of National Heart Foundation & Dhaka Medical College Hospital, Dhaka, Bangladesh from Jan'12 to August'12. This data may be guidelines for optimizing rational use of cardiovascular drugs and also a new statistical approach for effective cardiovascular disease management in Bangladesh<sup>5</sup>. The thyroid Gland is a small butterfly shaped endocrine gland, located in the lower part of the neck. The main hormones released by the thyroid are T3 and T4 which deliver energy to cells of the body<sup>6</sup>. Thyroid hormone is very much important for body's metabolism regulation, it also affect heart rate, temperature of the body and regulate its utilization of

ISSN: 2320-4850 [30] www.ajprd.com/AJPRD

energy from the food. Thyroid associated disorders may be classified into two major parts/ categories: -Hyperthyroidism & Hypothyroidism. Hypothyroidism is caused by severe iron deficiency which leads to decrease in production of thyroid hormone also alter thyroid gland function. This can also be classified into: -Primary hypothyroidism and Secondary hypothyroidism. In primary hypothyroidism the body stimulate thyroid properly but isn't able to secrete enough thyroid hormone while in secondary hypothyroidism pituitary gland is not able to regulate thyroid so that there is improper production of thyroid hormone.In adult myocardium thyroid hormone is conceded as a powerful regulator of vasculature. Therefore the low free T3 state can decrease/ inhibit neovascularization in myocardium. According to WHO, iodine deficiency can cause severe problem like mental retardation, abortion, congenital abnormalities<sup>8</sup>.

#### **REVIEW OF LITERATURE:-**

The cardiovascular system consists of heart and blood vessels. It which blood is act as a transporter and carry gases, nutrients, and excretory products throughout the body. The heart is situated in the thorax in between the lungs and the middle portion of chest. The heart is divided in four chambers. The upper portion of heart is called as atrium/ atria, and the lower portion of heart is called ventricles. Upper right chamber is called as right atrium. The opening between the right atrium and right ventricles is known as tricuspid valve. Whereas the opening between the left atrium and left ventricles is known as bicuspid valve receives superior vena cava and inferior vena cava. They carry venous blood to heart. From the right ventricle, arises the pulmonary artery. It carries venous blood to lungs for oxygenation. The left atrium receives four pulmonary veins. They carry oxygenated blood to heart. Heart is supplied by sympathetic and vagus nerves<sup>9</sup>. The heart pump blood into arteries. The arteries divide and subdivide and finally end in capillaries. The capillaries later unite to form veins. The veins return blood to the heart. Cardiac failure, Stenosis of valves, Incompetences of valves, Ischemic heart disease, Angina pectoris, Myocardial infarction, Cardiac arrhythmia, Arteriosclerosis, Atherosclerosis, Thrombus, Hypertension, Hypotension.

**Table No. 1:-** Therapeutic drug categories <sup>10</sup>

DISEASE	E CLASSIFICATION OF DRUGS			
Drugs to treat angina	Beta blockers, calcium channel blockers, nitrates			
Drugs to treat blood clot disorders	Anticoagulants			
Drugs to treat heart failure	ACE inhibitors, combination drugs, diuretics, digitalis drugs.			
Drugs to treat heart rhythm disorders(arrhythmias)	Antiarrhythmic drugs, anti- blockers, digitalis drugs.			
Drug to treat high blood pressure(hypertension)	ACE inhibitors, alpha blockers, alpha and beta blockers, beta blockers, calcium channel blockers, centrally acting drugs, combination drugs, diuretics, peripheral adrenergic antagonists, vasodilators			
Drugs to treat high cholesterol Cholesterol-lowering agents.				
Post-heart attack drugs	attack drugs Anticoagulants, thrombolytic, and antiplatelet, beta blockers			
Post- heart valve replacement drugs.	Anticoagulants			

The thyroid hormones, triiodothyronine  $(T_3)$  and its prohormone, thyroxin  $(T_4)$ , are tyrosine-based hormones produced by the thyroid gland that are primarily responsible for regulation of metabolism. Any lesser amount of iodine leads to lesser amount of T3 and T4 which in turn enlarge the tissue of thyroid and result in goiter. Chief from of thyroid in our body is T4and this form act on each cell of body it help in growth development metabolism of the body. It also regulate protein synthesis. It also help in differentiate of various cell in our body. It also regulate body heat<sup>11</sup>.

#### **MECHANISM OF ACTION**

Thyroid hormones many function through nuclear receptors and the nucleus. This receptor bind DNA molecule along with co receptor molecule called as (TREs) genes<sup>12</sup>.

## **VITAMIN-D**

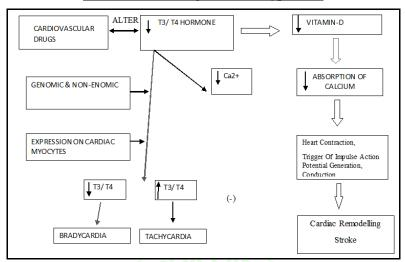
The term 'vitamin D' generally refers to two very similar molecules. Vit. D3, called as cholecalciferol, formed by cells of skin in reaction with UV rays. Vitamin D2, or ergocalciferol, occurs naturally in some mushrooms and yeast. The major natural source of vitamin D is exposure of the skin to ultraviolet B wavelengths in sunlight. However, there are risks of skin cancer associated with extended exposure to sunlight. The amt. of vit. D absorbed in the skin cell with less darker skin in overweight people. Fish like Oily trout have the huge amt. of vit. D3. Vit. D2 present in some mushrooms. These are 2kinds of vit.D supplements: vit. D2 and vit. D3. Vit. D concentration given by calculating of 25D in the blood 13.

# **Research Hypothesis**

Pharmacological treatment of cardiovascular disorders can lead to alterations in endocrine function through effects on glucose homeostasis, thyroid and parathyroid hormones, adrenal steroid metabolism and reproductive/pituitary physiology<sup>14</sup>. Thyroid hormone exerts both genomic and non genomic effects on cardiac myocytes. The genomic effects of thyroid hormone are mediated by the transcriptional activation or repression of specific target genes. thyroid hormone that accounts for the vast majority of thyroid effects including

stimulation of tissue thermogenesis ,alterations in the expression of various cellular proteins and action on the heart and vascular smooth muscle cells<sup>15-16</sup>. Low level of vitamin –D causes decrease absorption of calcium triggers Cardiac Complications.

#### Flow Chart Showing Research Hypothesis



# **Experimental Protocol:-**

Selection of the patient, Study of patient detail, Inclusion criteria, Exclusion criteria, Study of medication detail, Laboratory analysis.

100 patient of uncomplicated cardiac disorders with age more than 40 were selected. Patient detail must be studied with both inclusion and exclusion criteria. In inclusion criteria both male and female patients with cardiac disorders will be selected above 40 years of age. In exclusion criteria patient with associated diseases will exclude from the study. All the patients randomly selected and divided into groups with 20 patient in each

group. Receiving different medication. After words T3/T4/Vit. D will be measured in all the patients and levels will be compered with each other as well as baseline population. Sample size will selected by using formula.

Sample size (n)=  $Nz^2Pq$ 

 $L^2(N-1) + z^2Pq$ 

Where: n = Sample size

P = Prevalence rate

q = 100 - P

l = Allow error

z = Standard normal distribution

N= total study population

## **Conceptual Framework**

Health screening of volunteer participants by using survey questionnaire will be done to determine the healthy status of participants .

Patient of Cardiac disorders , associated with other complication will be excluded Screening of patient

1

Randomly dividing the patient according to cardio vascular drugs , they are prescribed Collection of blood samples  $\,$ 

Analyzing the level of T3,T4& Vitamin-D in blood of patient receiving different cardio vascular drugs

Comparative evaluation of cardio vascular drugs having least effect in T3,T4 levels

Standardization of safer cardio vascular drugs for uncomplicated cardiac

**Reference values:** 

Serum T4 - 10.0-28.2 pm/L

Serum T3- 4.26-8.10pm/L

Serum TSH - 0.5 - 5mU/ml.

**Outcome of the study.** The outcome of this study could be safer prescription for uncomplicated cardiac disorders with no or minimal cardiovascular complication.

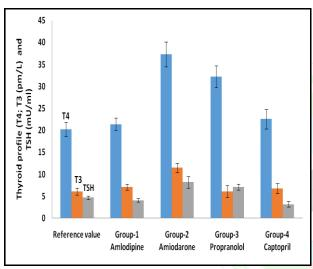
#### **RESULTS:**

Effect of different prescribed drugs on thyroid profile (T4, T3 and TSH level) in cardiac patients:

**Table: 2.** Effect of different prescribed drugs on thyroid profile (T4, T3 and TSH level) in cardiac patients:

Groups	Daniera	Dose	Parameters		
(n=25)	Drugs		T4 (pm/L)	T3 (pm/L)	TSH (mIU/L)
Group-1	Amlodipine	10 mg	21.4±1.4	7.13±0.7	4.1±0.4
Group-2	Amiodarone	200 mg	37.3±2.8 <sup>a</sup>	11.5±1.1 <sup>a</sup>	8.24±1.3 <sup>a</sup>
Group-3	Propranolol	160 mg	32.2±2.5 <sup>a</sup>	6.1±1.4	7.1±0.7 <sup>a</sup>
Group-4	Captopril	25 mg	22.6±2.2	6.8±1.1	3.20±0.6

Values are expressed as mean SEM, n=25 in each group. Data was analyzed by one-way ANOVA. a=P< 0.05 significant difference from reference values. Doses are mention in mg.



**Fig 1:** Effect of different prescribed drugs on thyroid profile (T4, T3 and TSH level) in cardiac patients

Values are expressed as mean SEM, n=25 in each group. Data was analyzed by one-way ANOVA. a=P< 0.05 significant difference from reference values. Doses are mention in mg.

Effect of different prescribed drugs on Vitamin D3 (1, 25-dihydroxyvitamin D; calcitriol) in cardiac patients:

# Reference values:

Serum Vitamin D3; 20-100 ng/mL

**Table: 3**. Effect of different prescribed drugs on Vitamin D3 (1, 25-dihydroxyvitamin D; calcitriol) in cardiac patients:

Groups	Drugs	Dose	Parameters
(n=25)			(ng/mL)
Group-1	Amlodipine	10 mg	35.5±2.4
Group-2	Amiodarone	200 mg	40.4±3.2
Group-3	Propranolol	160 mg	28.7 ±2.6
Group-4	Captopril	25 mg	25.8±1.9

Values are expressed as mean SEM, n=25 in each group. Data was analyzed by one-way ANOVA. Doses are mention in mg.

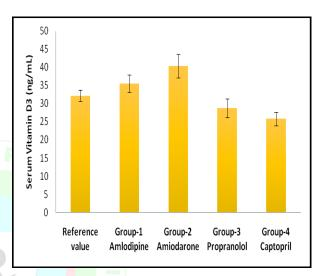


Fig 2: Effect of different prescribed drugs on Vitamin D3 (1, 25-dihydroxyvitamin D; calcitriol) in cardiac patients:

Values are expressed as mean SEM, n=25 in each group. Data was analyzed by one-way ANOVA. Doses are mention in mg.

#### **DISCUSSION:-**

In clinic practice testing of thyroid along with its function are becoming common. It is widely observed that some drugs can alter thyroid hormone and cause laboratory test without thyroid disease whereas various other drugs affect thyroid function directly or indirectly and also produce manifest disease. Awareness regarding thyroid disease is increasing and abnormalities related to it are also studied. So patient care should be done properly as there are possible effects of these drugs both on result of thyroid function and effectiveness of treatment and considered decision should be made for the sake of patient. Many drugs produce changes in thyroid hormone and at the same time various problem related are also observed. Large number of compounds are known which may affect thyroid function and may cause thyroid They may also cause change in serum homeostasis. concentration of thyroid hormone by acting at the level of binding protein. Amiodarone effect on the thyroid gland and thyroid hormone metabolism are unique. Propranolol a beta blockers cause decrease in T3 concentration.

#### **CONCLUSION:-**

The present study conclude that there is no medicine for cardiovascular problem as observed. As cardiovascular medicine alter thyroid level which may be a serious complication for the patient. Therefore thyroid testing is becoming part of routine checkup. So the effect of drugs use for thyroid should always considered decisions regarding patient care. These drugs can affect body and cause changing in thyroid hormone balance and can also produce panic result. Knowledge about the medicines that increase the risk of thyroid abnormalities. Would help in monitoring that patient high risk and would lead to early diagnosis and treatment.

# **REFERENCE:-**

- George J, Joshi SR, Drugs and Thyroid, Department of Endocrinology, Seth G.S. Medical collage and Kem hospital, Mumbai. 2007; 55: 215-223.
- Vorperian VR, Havighurst TC, Miller S, January CT. Adverse effects of low dose amiodarone; a meta-analysis. J Am coll cardiol. 30: 791-8, 1997.
- Murchison LE, How J, Bewsher PD. Comparison of propranolol and metoprolol in the management of Hyperthyroidism. Br J clin pharmacol. 1979; 8: 581-87.
- Kristensen BO, Weeke J. Propranolol-induced increments in total and free serum thyroxine in patient with essential hypertension. Clin Pharmacol Ther. 1977; 22: 864-7.
- Sharma A, Arora P, anti-cancer activity of Cedrus depdara in 1,2dimethyl hydrazine (DMH) induced anti-cancer model in rats. Asian Journal of Pharmaceutical Research and Development. 2018; 6(2): 70-74
- Meier CA, Burger AC. Effects of drugs and other substances on thyroid hormone synthesis and metabolism. In Braverman LE, Utiger RD ed. Werner and IngbarÊs the thyroid: a fundamental and clinical text. Lippincott Williams and Wilkins. 2005; 22-46.
- Basaria S, Cooper DS. Amiodarone and the thyroid. The American J Medicine. 2005; 118: 706-14.
- Zittermann A, Schleithoff SS, Koerfer R. Putting cardiovascular disease and vitamin D insufficiency into perspective. Br J Nutr. 2005; 94: 483-92.

- Aggarwal N, Reis JP, Michos ED. Vitamin D deficiency and its implications on cardiovascular disease. Curr Cardio Risk Rep. 2010; 4: 68-7.
- 10. McGreevy C, and Williams D, New Insights about Vitamin D and Cardiovascular Disease, Ann Intern Med.2011; 155:820-826.
- Zhou C, Assem M, Tay JC, Watkins PB, Blumberg B, Schuetz EG, et al. Steroid and xenobiotic receptor and vitamin D receptor crosstalk mediates CYP24 expression and drug-induced osteomalacia. J Clin Invest. 2006; 16: 1703-12.
- 12. Van Den Bout-Van Den Beukel CJ, Fievez L, Michels M, Sweep FC, Hermus AR, Bosch ME, et al. Vitamin D deficiency among HIV type 1-infected individuals in the Netherlands: effects of antiretroviral therapy. AIDS Res Hum Retroviruses. 2008; 24:1375-82.
- Holick MF. Vitamin D deficiency. New England Journal of Medicine. 2007; 357:266-281.
- Pierrot-Deseilligny C. Clinical implications of a possible role of vitamin D in multiple sclerosis. Journal of Neurology. 2009; 256:1468-1479.
- 15. National Institute for Health and Clinical Experience. Antenatal care: routine care for the health pregnant woman. 2008; 62.
- 16. Sharma A, Arora Pankaj, Anti fertility activity of hydro alcoholic extract of Trillium Govanianum in ethinyl estradiol induced antifertility model in rats. Asian Journal of Pharmaceutical Research and Development. 2018; 6 (2): 62-69.

